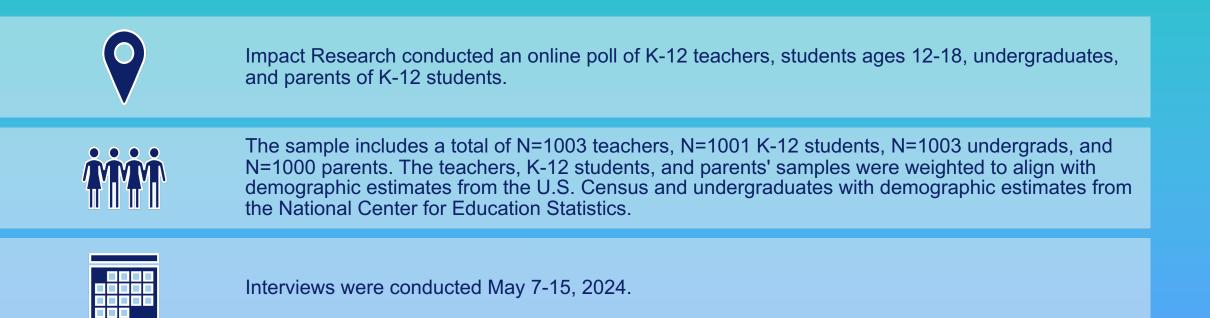


AI Chatbots in Schools

Findings from a Poll of K-12 Teachers, Students, Parents, and College Undergraduates



Methodology



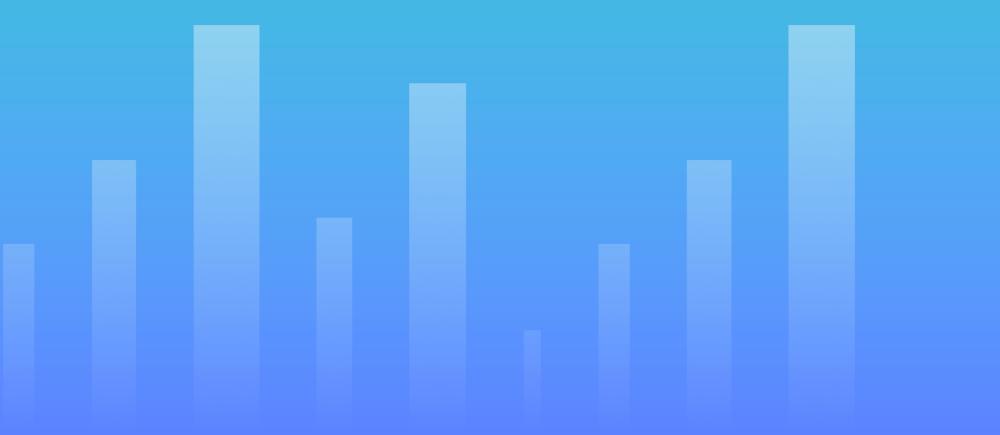


The 95% confidence interval for each sample's results is \pm 3.1 percentage points. The confidence interval for subgroups varies and is higher.

IMPACT

RESEARCH

KEY FINDINGS





Key Findings

- In the last year, Al has become even more intertwined with our education system. More teachers, parents, and students are aware of it and have used it themselves on a regular basis. It is all over our education system today.
- While negative views of Al have crept up over the last year, students, teachers, and parents feel very positive about it in general. On balance they see positive uses for the technology in school, especially if they have used it themselves.
- Most K-12 teachers, parents, and students don't think their school is doing much about AI, despite its widespread use. Most say their school has no policy on it, is doing nothing to offer desired teacher training, and isn't meeting the demand of students who'd like a career in a job that will need AI.
- The Al vacuum in school policy means it is currently used "unauthorized," while instead people want policies that encourage Al. Kids, parents, and teachers are figuring it out on their own/without express permission, whereas all stakeholders would rather have a policy that explicitly encourages Al from a thoughtful foundation.

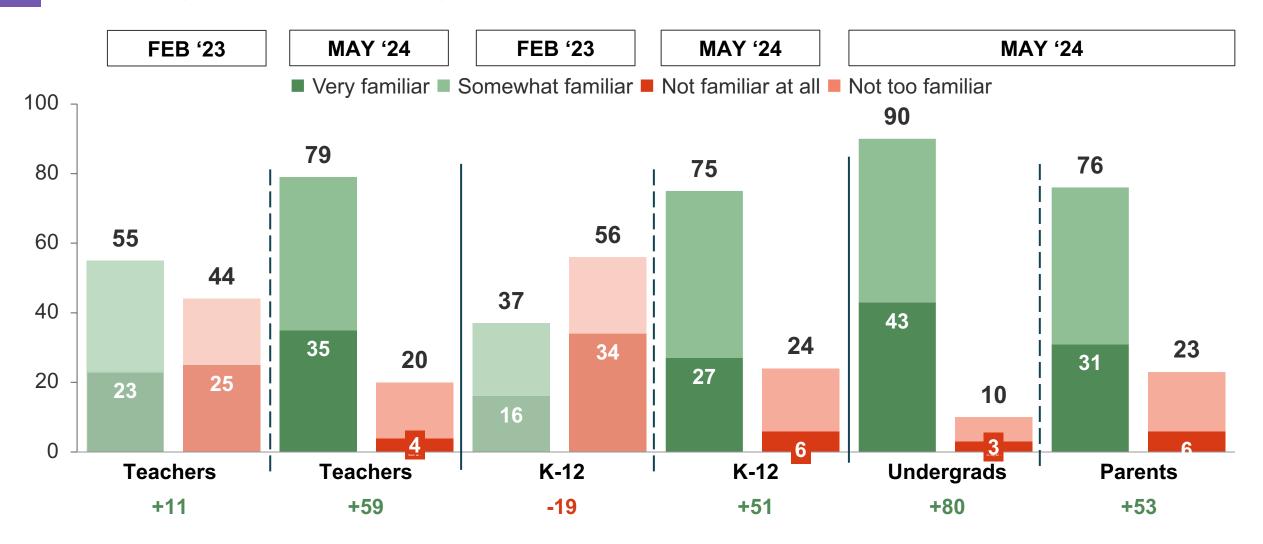


CURRENT AI USAGE



Nearly everybody surveyed has heard of ChatGPT, with 3/4 saying they are at least somewhat familiar with it.

This is a big leap from just a year ago, when 25% of teachers and 34% of students had never heard of it.



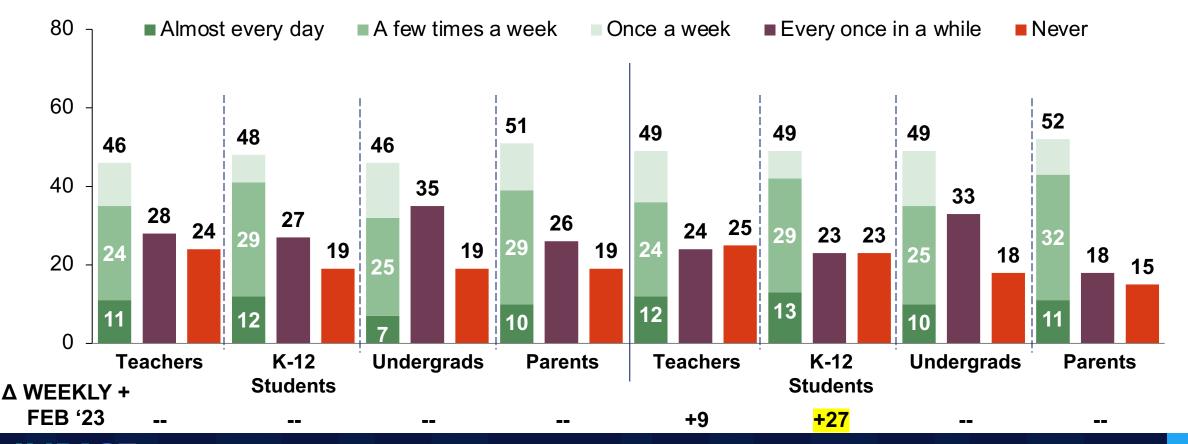


Across the board nearly 50% are using ChatGPT at least weekly, both in and out of school.

There has been a substantial, 26-point increase in the number of K-12 students using ChatGPT weekly since last year.

How often would you say you use AI chatbots personally, outside of work or school?

How much do you use ChatGPT for [your job / school / your child currently use AI chatbots for school]?





7

Male, Black, younger, and urban teachers use AI the most personally and at work.

Parents in urban areas and wealthier parents report using it the most, and that their children use it the most.

Teachers X Al Chatbot Use	Used Al Chatbots Personally	Used Al Chatbots for Work
Overall	74	73
White	72	71
Black	79	<mark>86</mark>
Hispanic	72	69
Women	71	71
Men	<mark>80</mark>	78
<45	78	78
45+	65	63
Urban	79	78
Suburban	72	73
Small Town	63	62
Rural	74	73
Classroom	76	76
Non-Classroom	71	67

Parents X AI Chatbot Use	Used Al Chatbots Personally	Child Uses Al Chatbots
Overall	77	70
White	72	68
Black	80	81
Hispanic	84	75
Women	71	64
Men	<mark>83</mark>	79
<45	77	69
45+	74	72
Urban	<mark>83</mark>	84
Suburban	79	66
Small Town	63	53
Rural	64	67
< \$50k	69	63
\$50k+	<mark>83</mark>	<mark>76</mark>

8

Montgomery, AL • Washington, DC • Chicago • Boston • New York

Hispanic, AAPI, and Private School K-12 students are using chatbots at high rates, but more so personally than for school.

College students use AI chatbots at similar rates for personal and school use.

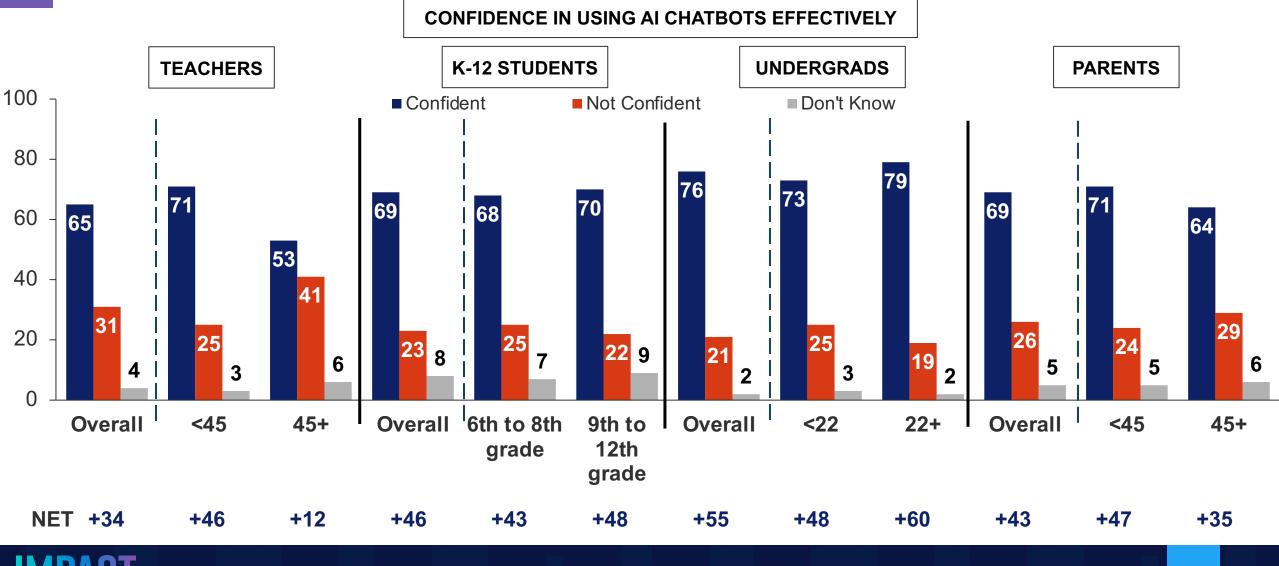
K-12 Students X AI Chatbot Use	Used Al Chatbots Personally	Used Al Chatbots for School
Overall	75	72
White	74	70
Black	69	72
Hispanic	<mark>85</mark>	<mark>77</mark>
AAPI	<mark>84</mark>	66
Women	73	66
Men	78	75
6 th to 8 th grade	76	69
9 th to 12 th grade	77	73
Urban	78	75
Suburban	79	73
Small Town	71	71
Rural	73	73
Public School	76	72
Private School	<mark>81</mark>	<mark>76</mark>

Undergrads X Al Chatbot Use	Used Al Chatbots Personally	Used Al Chatbots for School
Overall	81	82
White	81	78
Black	86	86
Hispanic	77	82
AAPI	<mark>87</mark>	<mark>90</mark>
Women	74	79
Men	<mark>89</mark>	<mark>84</mark>
<22	78	80
22+	82	81
Urban	86	85
Suburban	80	79
Small Town	75	73
Rural	75	79
Community or Junior College	72	74
Public 4-Year School	81	81
Private School	<mark>87</mark>	<mark>86</mark>

9

A majority across samples are confident in their ability to use Al chatbots effectively, but older parents and teachers are less confident.

Older students, for both K-12 and undergrad, are more confident in their abilities.



Montgomery, AL
Vashington, DC

Korago

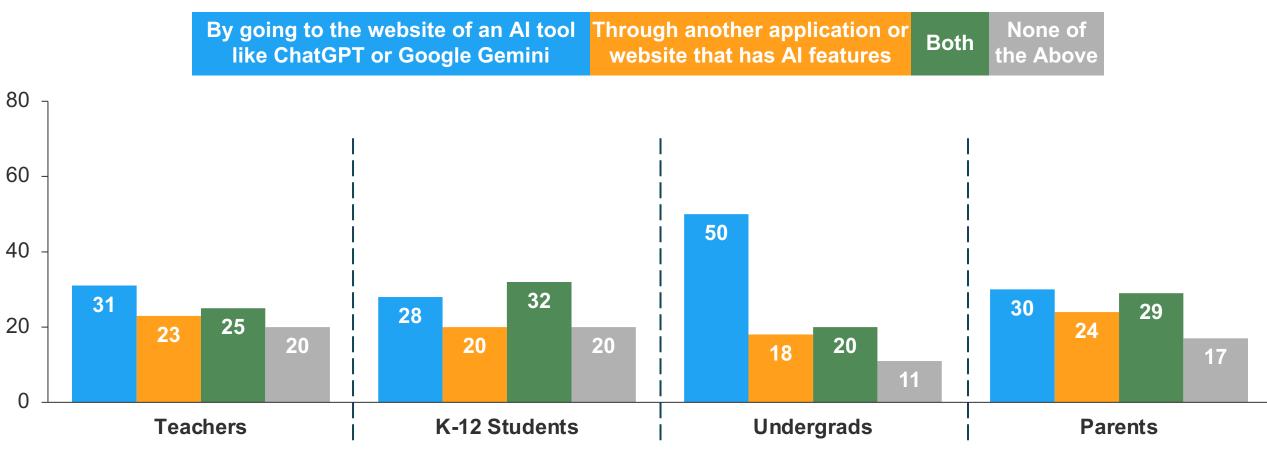
Boston

New York

10

College students are most likely to use AI via the website, while other groups are using a more even mix of third-party apps or websites.

What are the ways you regularly use AI?



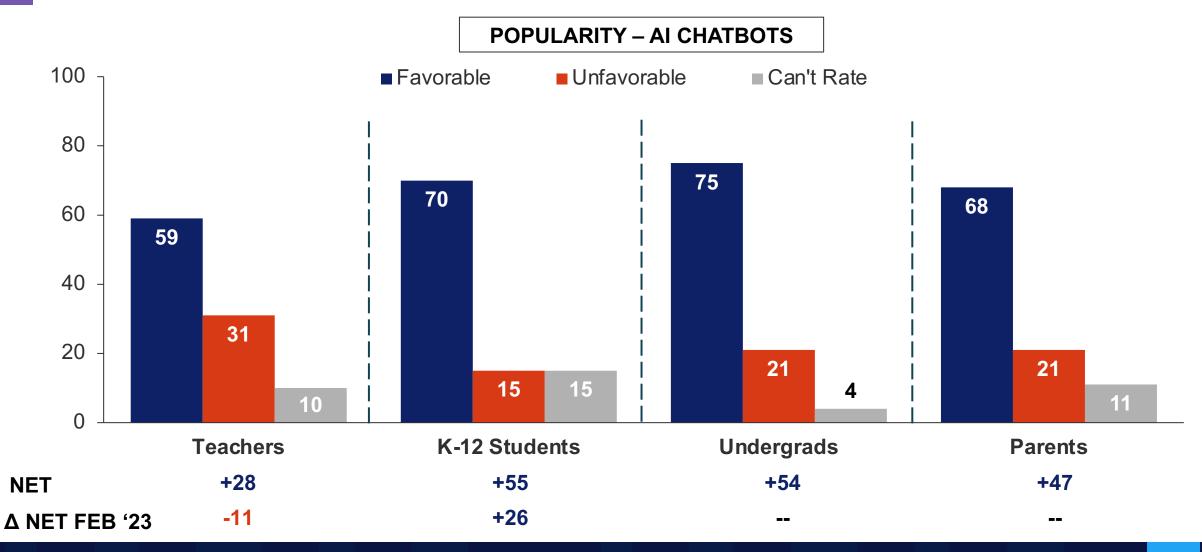


ATTITUDES TOWARD AI



A majority across our samples are favorable towards Al chatbots, with teachers supportive but less so than last year.

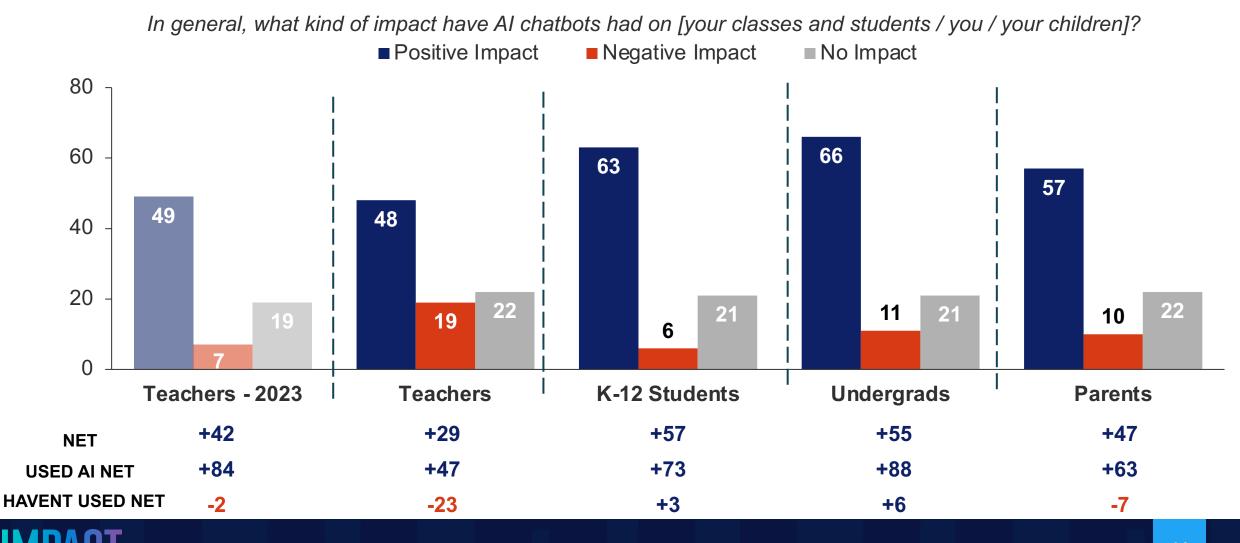
On the other hand, K-12 students are a net 26 points *more* supportive than they were last year.



Montgomery, AL • Washington, DC • Chicago • Boston • New York 13

Most think that AI chatbots have had positive impact on their users, though those who haven't used AI see more negativity, especially teachers.

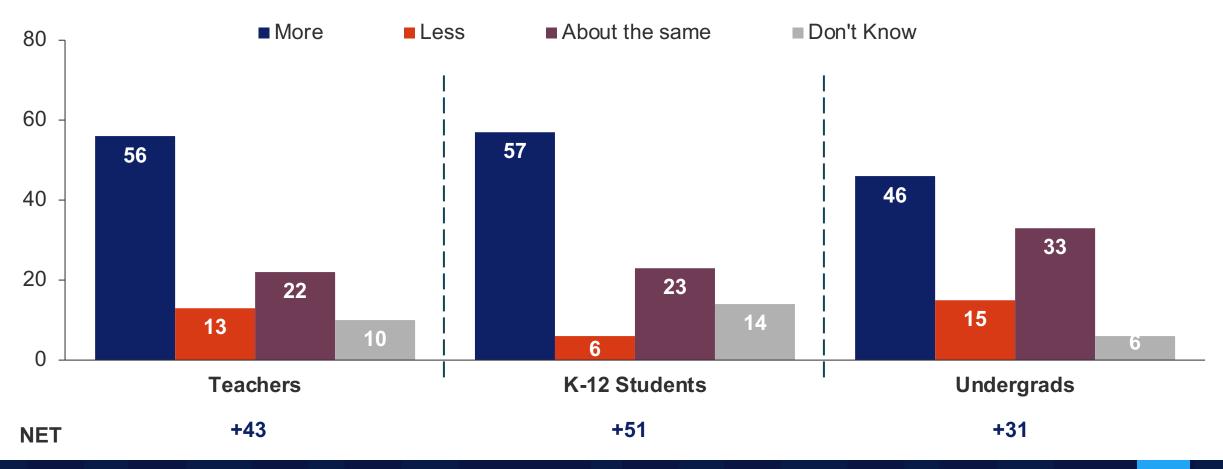
Nearly 20% of teachers said ChatGPT had a negative impact, compared to only 7% last year.



Almost no one expects to be using Al less in the next 5 years.

A majority of teachers, K-12 students, and a plurality of undergrads all expect to be using it more. One third of undergrads, who are already heavy users, also expect to maintain their high levels of usage.

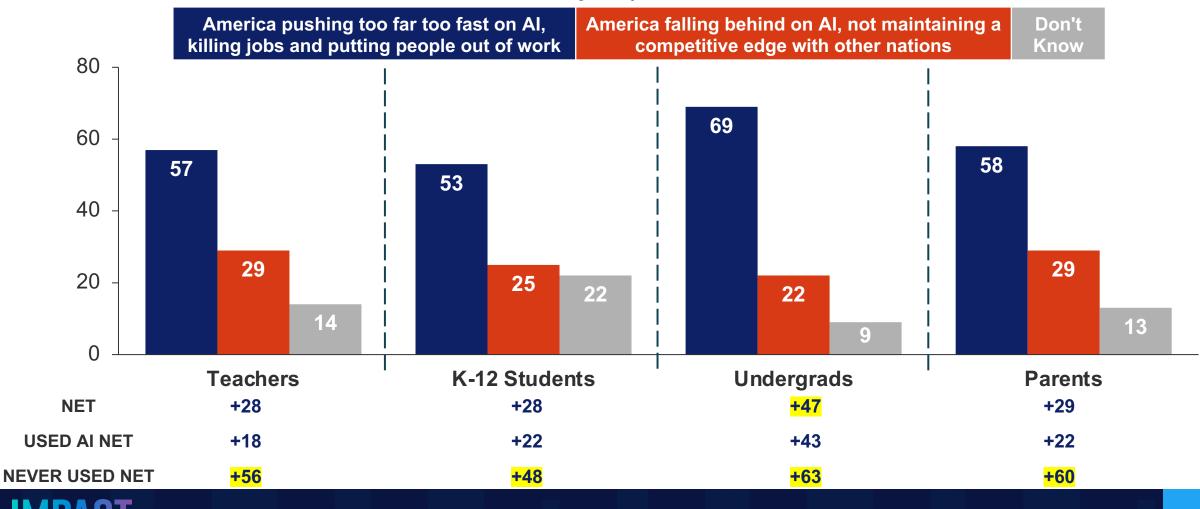
And do you expect to use AI chatbots for [your job / school] more, less, or about the same in the next five years?





Majorities worry more that America is moving too quickly on AI and that it will cost jobs than they do about maintaining a competitive edge.

This is especially true of undergrads, many of whom are likely going to be entering the workforce soon, and those who have never used AI.



16

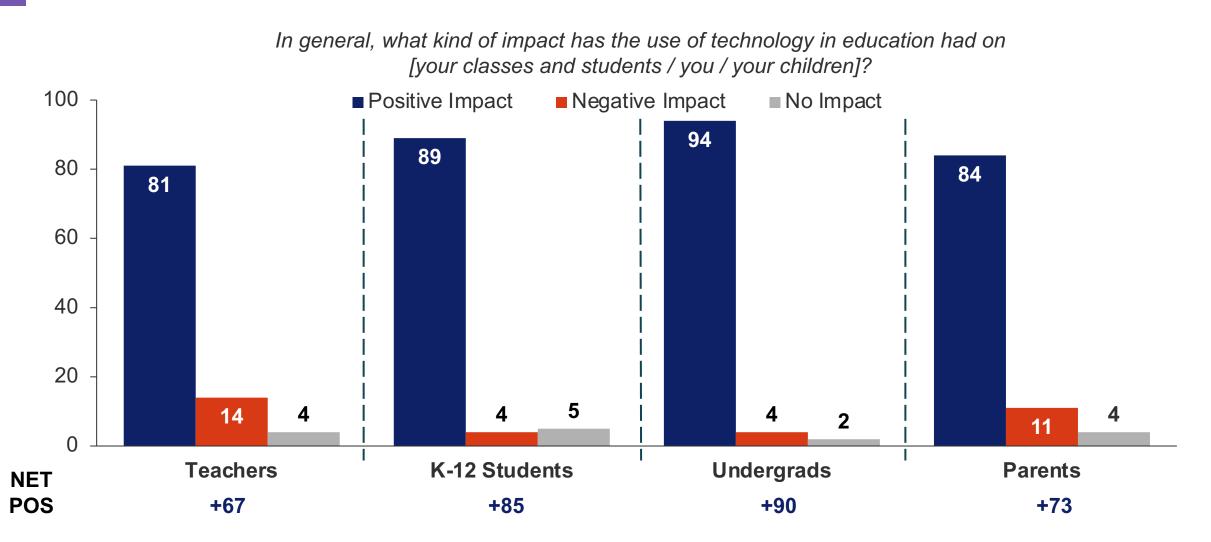
Montgomery, AL • Washington, DC • Chicago • Boston • New York

Which of the following are you more concerned about:

AI IN THE CLASSROOM



Overall, more than 8-in-10 from each sample think technology in education has had a positive impact.

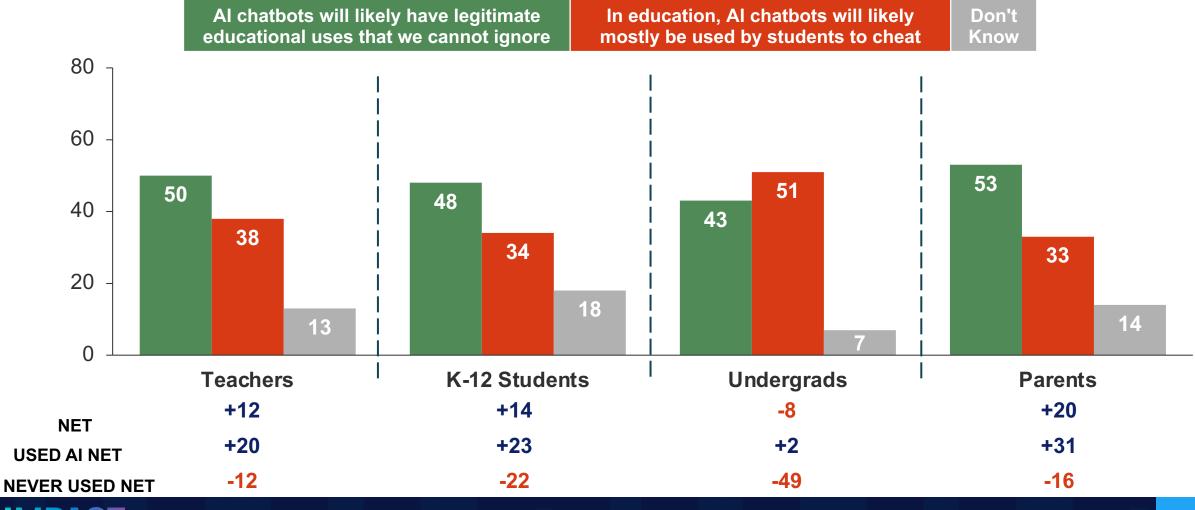




By double-digit margins, teachers, K-12 students, and parents think AI chatbots have legitimate education uses, but undergrads say they'll be used to cheat.

Their legitimacy is heavily informed by personal use – those who don't use AI chatbots see them as cheating tool.



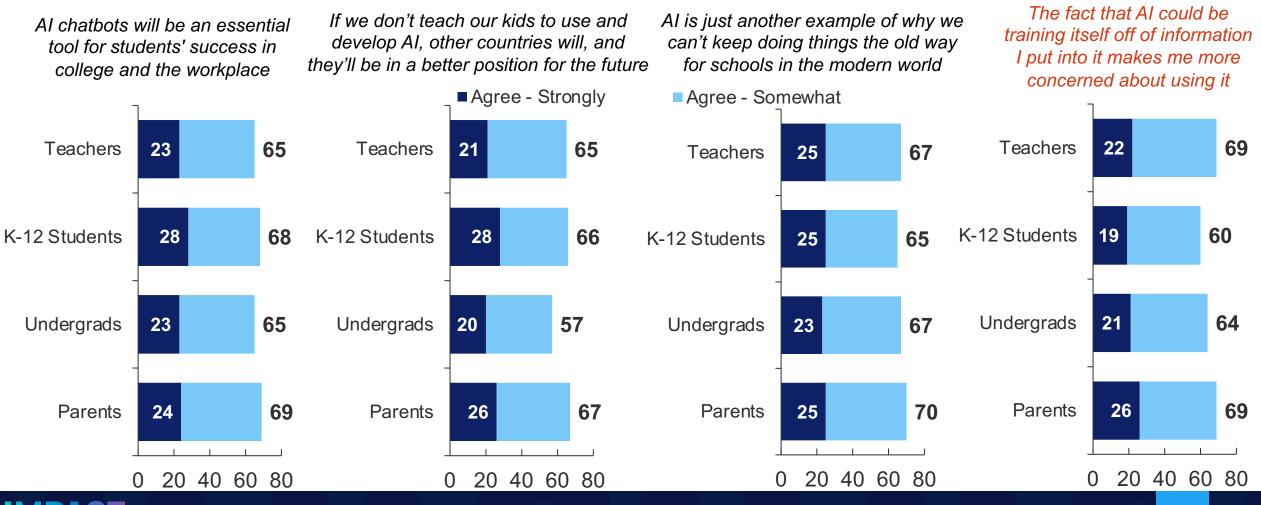


Montgomery, AL • Washington, DC • Chicago • Boston • New York 19

Most think students need to stay on top of Al although their opinions are soft.

There is also concern about AI chatbots using personal data.

STATEMENTS ABOUT AI CHATBOTS



IMPACT

Montgomery, AL

Washington, DC

Chicago

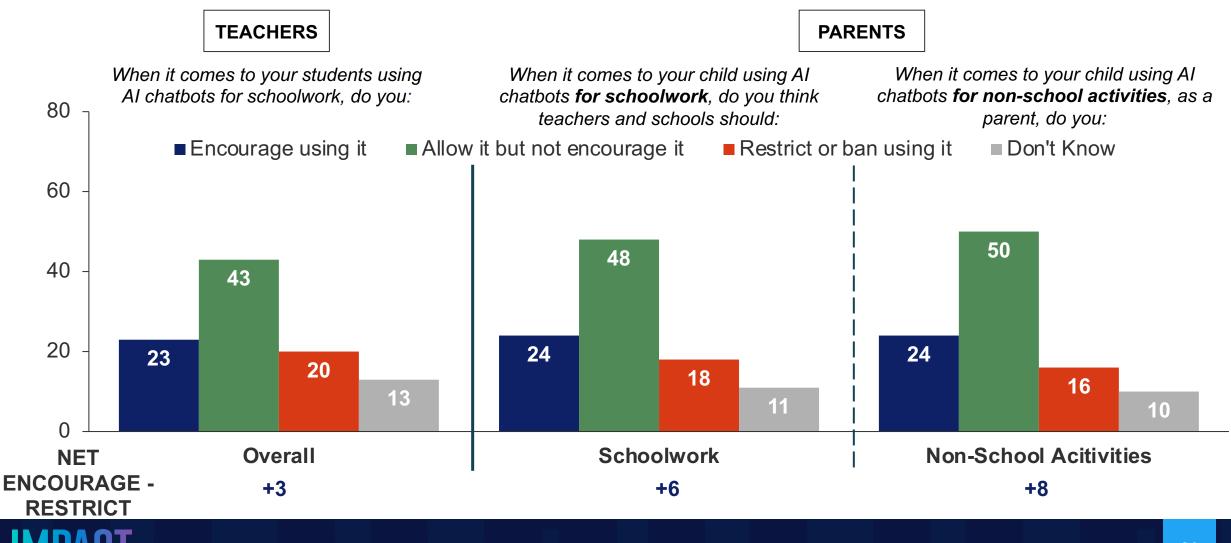
Boston

New York

20

Teachers and parents believe that AI chatbots should be allowed but not encouraged for schoolwork.

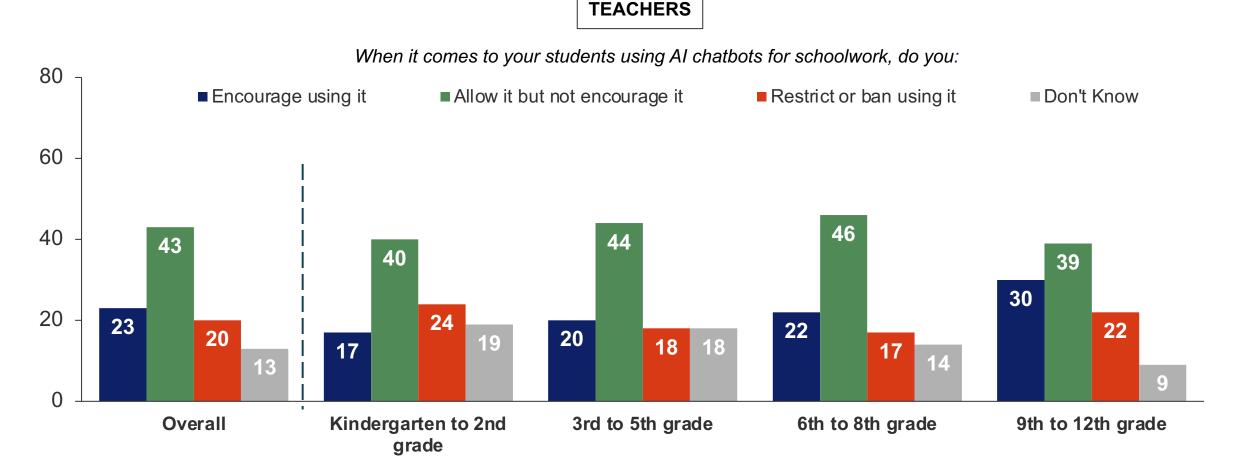
This is also true for parents even for non-school activities.



Montgomery, AL • Washington, DC • Chicago • Boston • New York 21

The older the grades that teachers teach, the more likely that they are to encourage Al chatbot usage.

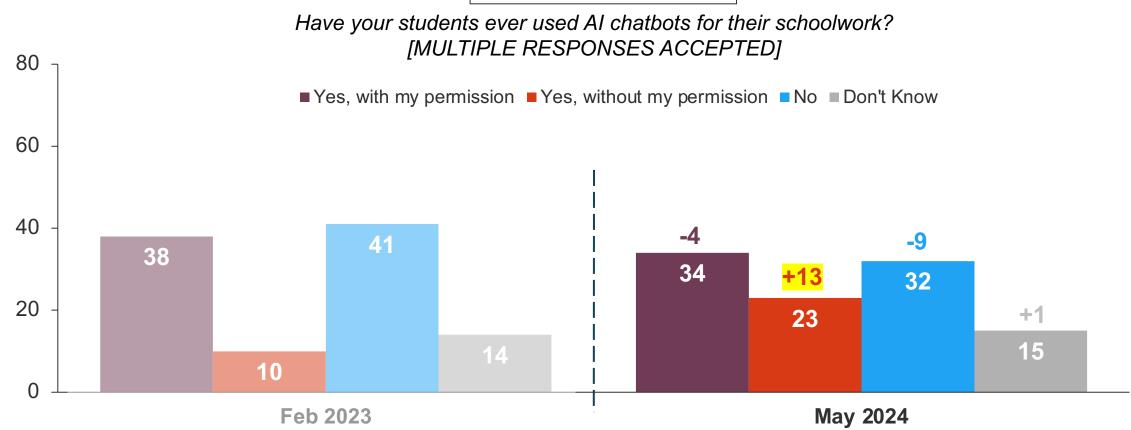
Pluralities across grade levels think it should be allowed, just not encouraged.



Teachers believe that students using ChatGPT and using it without their permission is on the rise.

There has been a 13-point increase since last year.

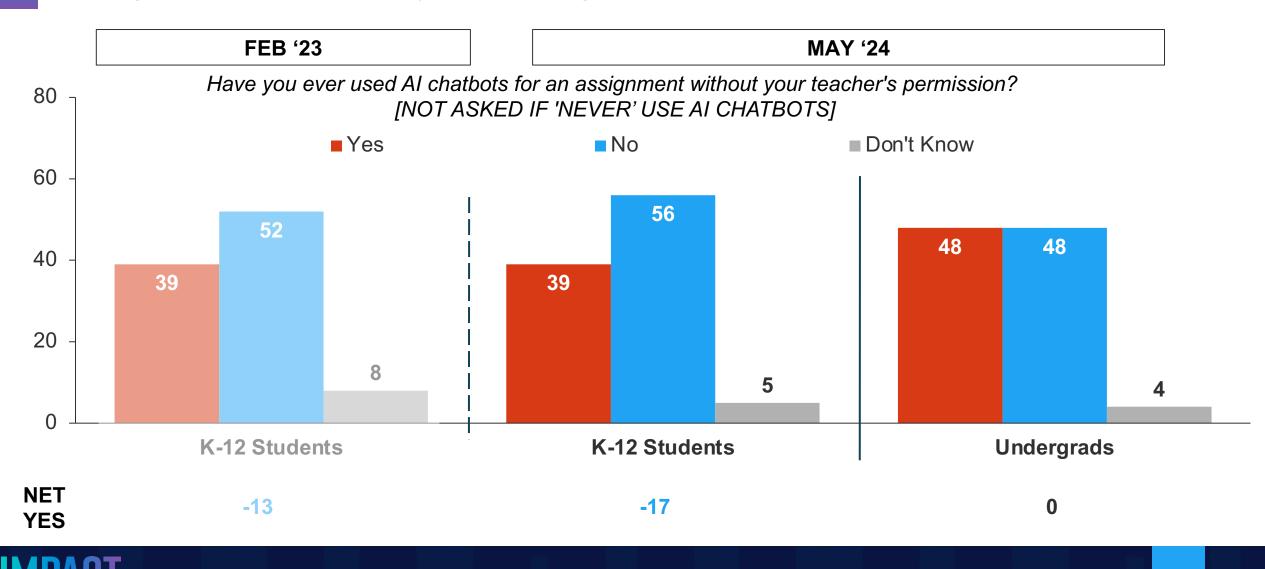
TEACHERS





However, among students who have used AI chatbots, there has been very little change in whether they've used them with or without permission.

Undergrad students are equally split on using them with or without permission.



Montgomery, AL

Washington, DC

Chicago

Boston

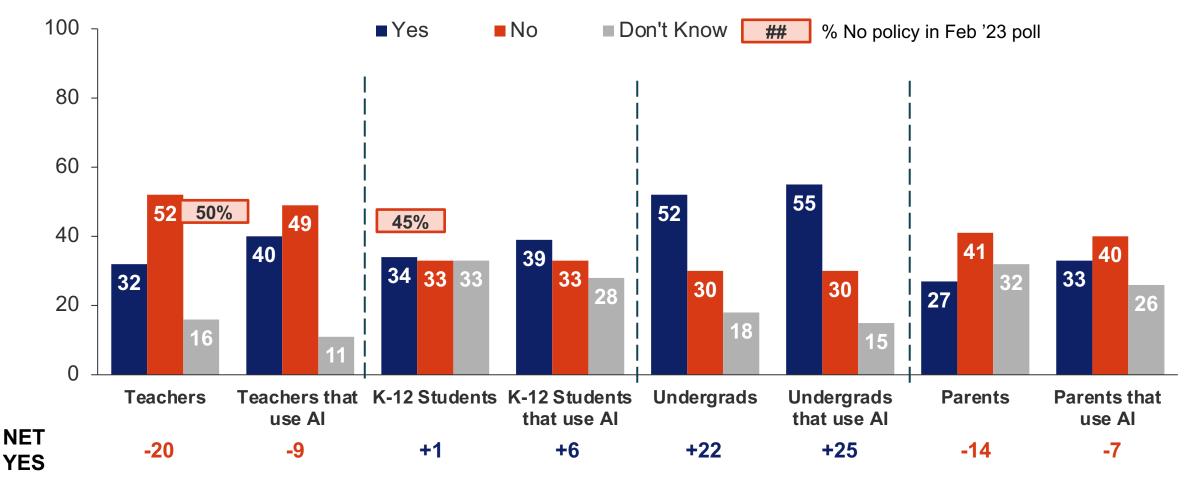
New York

24

Most teachers, K-12 students, and K-12 parents say that K-12 schools do *not* have an Al policy.

College students are nearly 2-1 likely to say their school has a policy if they can answer the question.

Does [your school / your child's school] have a policy outlining how AI chatbots can be used for schoolwork?

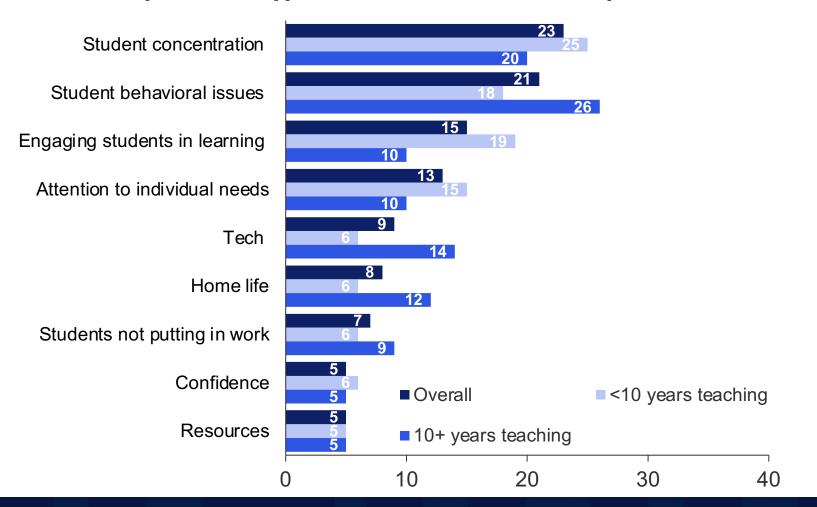


A DEEPER LOOK: TEACHERS



Managing student behavior and concentration are teachers' top issues in an open end.

What are the biggest challenges to helping students learn and grow in the classroom? [OPEN-ENDED] [MULTIPLE RESPONSES ACCEPTED]

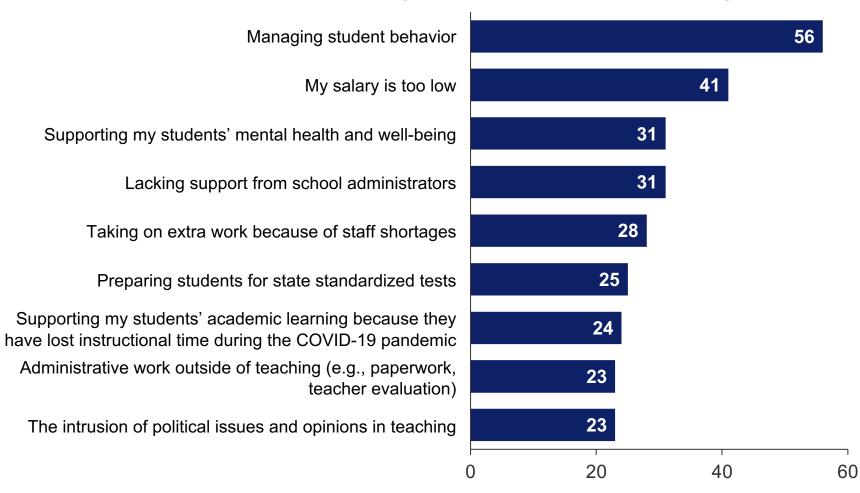




And again in a forced choice question.

Below that, salary and engaging students emerge as top concerns.

Which of the following would you say is the most stressful part of your job? [MULTIPLE RESPONSES ACCEPTED]



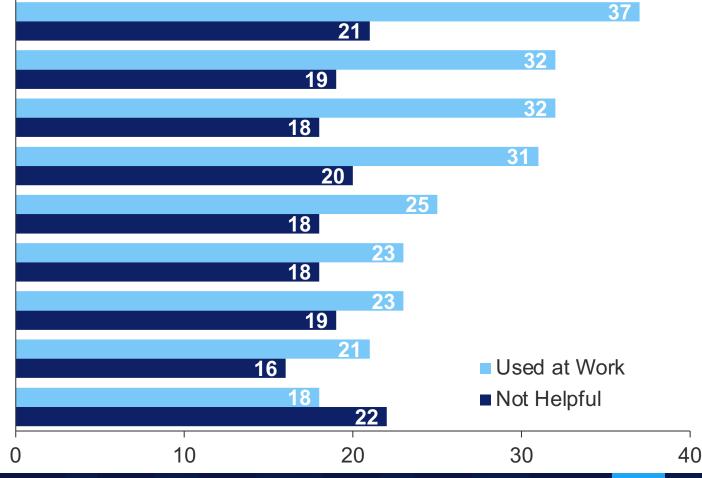


Teachers are most likely to use ChatGPT for creative ideas, lesson planning, and exercise/quiz/test creation.

Those who try it for grading and reviewing students' work typically do not find it helpful.

Teachers: Which of the following are ways you **have used AI chatbots for your job**? / What areas of your job have you tried to use AI chatbots for but **found them to not be helpful**? [MULTIPLE RESPONSES ACCEPTED]

Helping with creative ideas for classes Lesson planning and preparing instructional materials Creating worksheets or examples for students Creating guizzes or tests for materials taught in class Detecting students' attempts to cheat or plagiarize Building your own background knowledge for lessons and classes Writing notes to students, parents, and colleagues Adapting content for different audiences and learning levels Grading and reviewing students' work



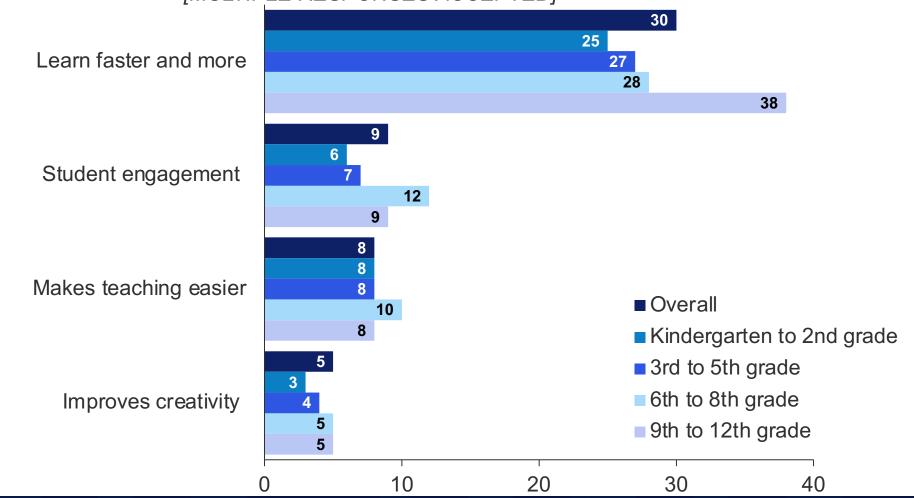


29

Teachers say Al's most positive impact on students is efficiency and productivity, regardless of what grade they teach.

Student engagement and making their job easier are well down the list, comparatively.

Teachers: What positive impacts have AI chatbots had on your classes and students' learning? [OPEN-ENDED] [MULTIPLE RESPONSES ACCEPTED]

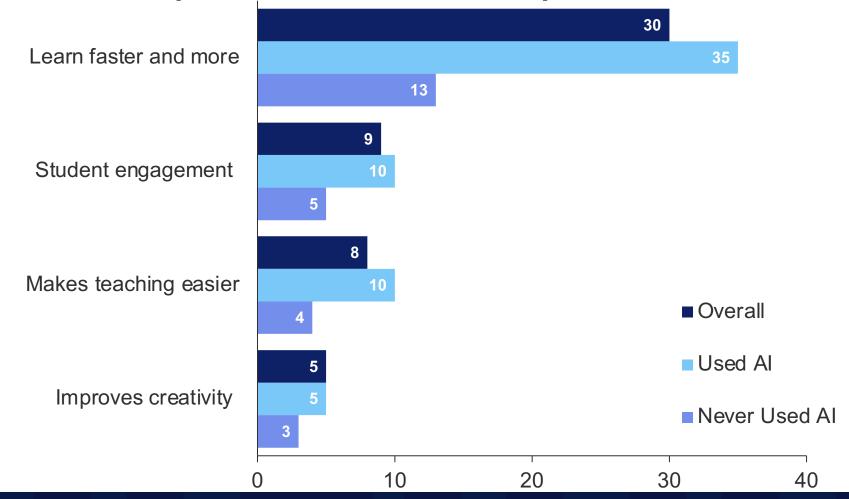




Those who have used AI are much more inclined to say it helps students learn faster and more.

Those who have not used it are far less inclined to credit it with being helpful.

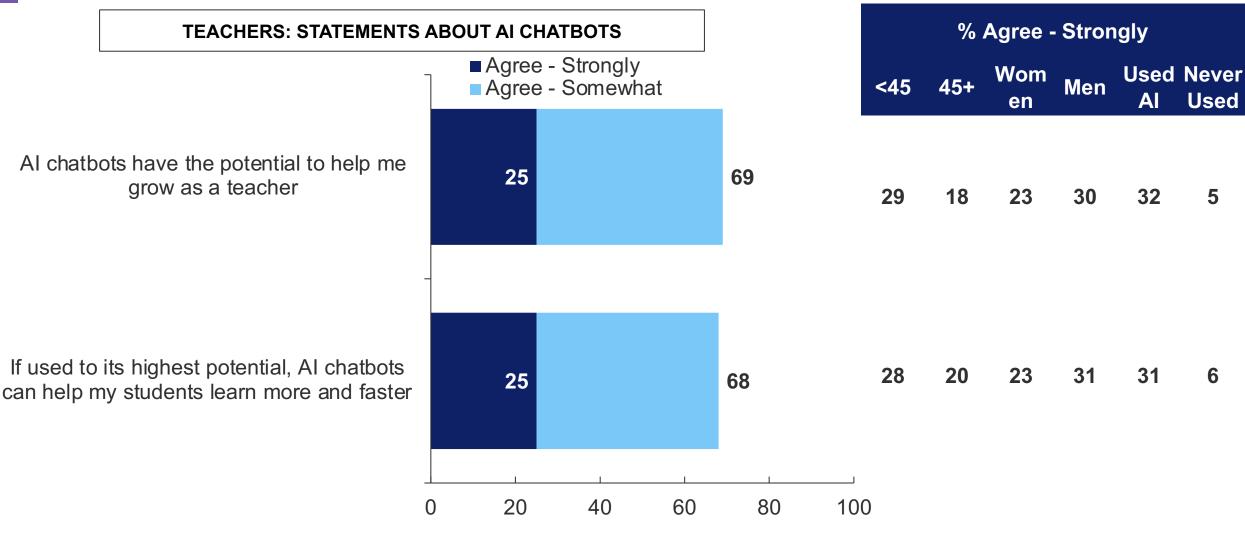
Teachers: What positive impacts have AI chatbots had on your classes and students' learning? [OPEN-ENDED] [MULTIPLE RESPONSES ACCEPTED]





Teachers think that AI has the potential to help them grow and their students learn.

Men and younger teachers are more supportive of AI's potential.

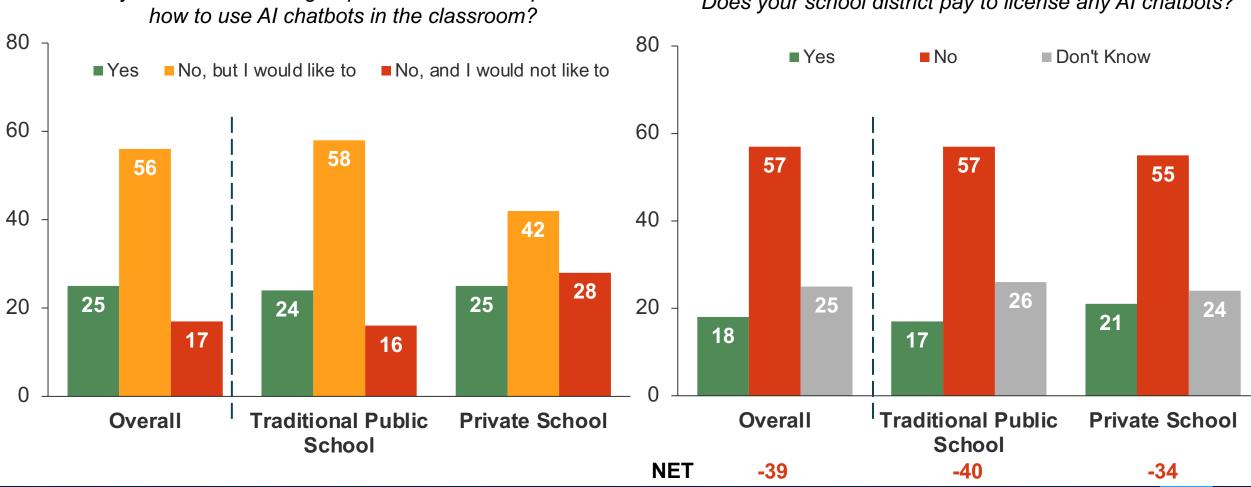




A majority of teachers have not received training on AI chatbots but would like to.

And they say their school district does not pay to license AI chatbots.

Have you received training or professional development on

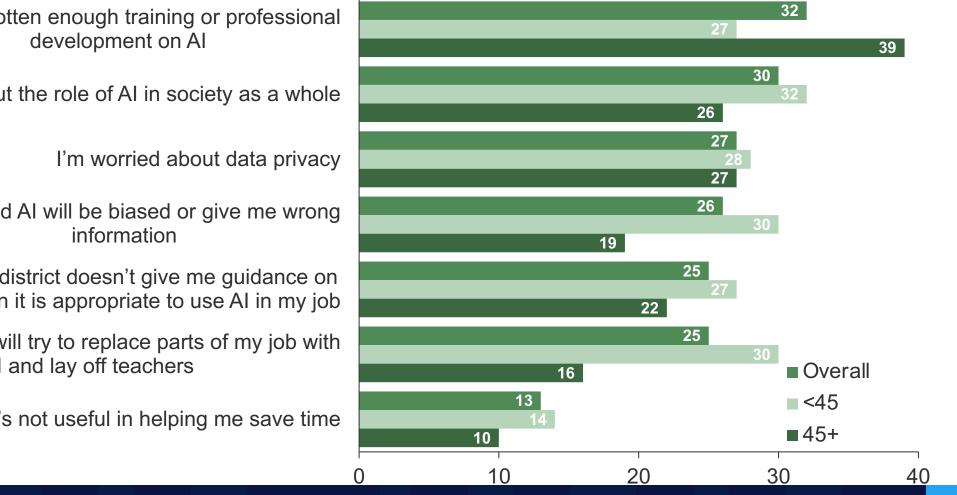


Does your school district pay to license any AI chatbots?

33 Montgomery, AL • Washington, DC • Chicago • Boston • New York

When it comes to what prevents teachers from using AI in teaching, older teachers are concerned with lack of professional development while younger teachers are worried about the role of AI in society.

What prevents you from using AI more often in your teaching? [MULTIPLE RESPONSES ACCEPTED]



I haven't gotten enough training or professional

I'm worried about the role of AI in society as a whole

I'm worried AI will be biased or give me wrong

My school or district doesn't give me guidance on when it's when it is appropriate to use AI in my job

I'm worried they will try to replace parts of my job with Al and lay off teachers

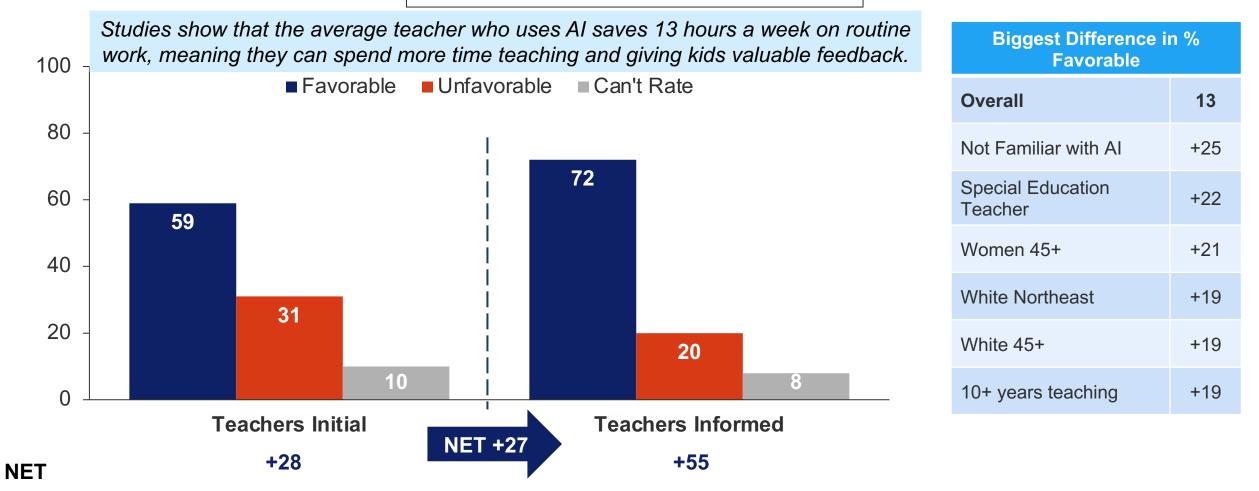
It's not useful in helping me save time

34

Teachers move sharply in support of AI after they learn how it can save them time to focus on doing their best teaching.

Those that aren't familiar with AI and Special Education teachers move the most to favor AI.

INFORMED POPULARITY – AI CHATBOTS



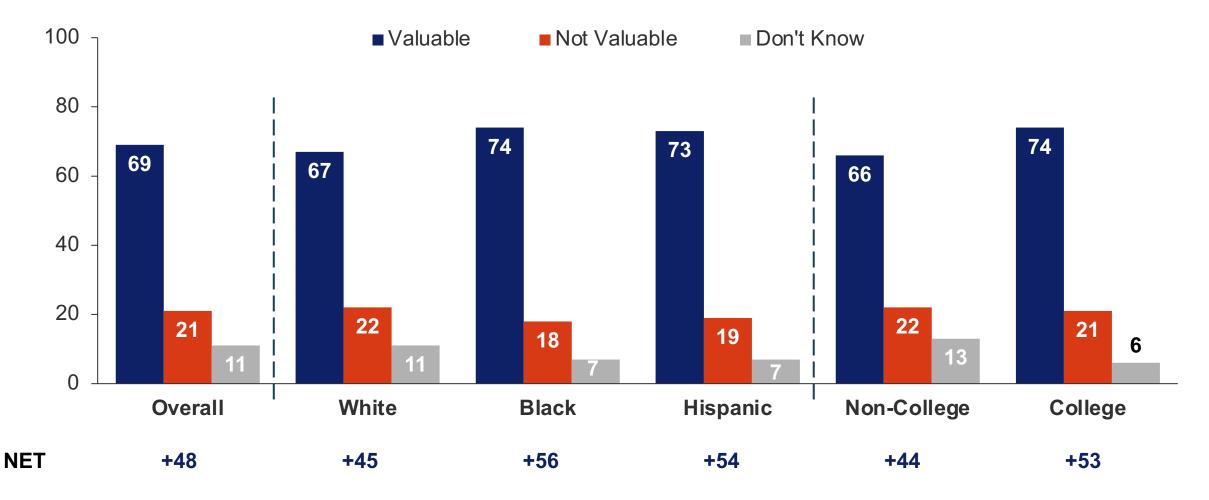
A DEEPER LOOK: PARENTS



A majority of parents think that AI chatbots are a valuable tool for children to learn more, faster.

Black and Hispanic parents are more likely to see chatbots as a valuable tool than white parents.

Do you think that AI chatbots are a valuable tool to help your child learn more, faster?

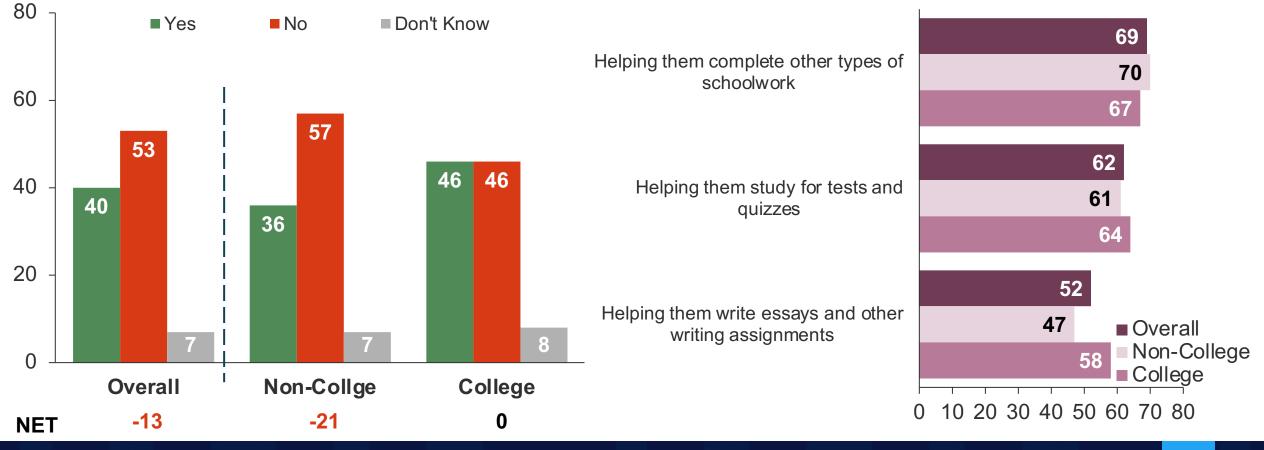




College educated parents are much more likely to use Al for purposes related to their child's education than their noncollege counterparts.

Have you ever used AI chatbots for purposes related to your child's education?

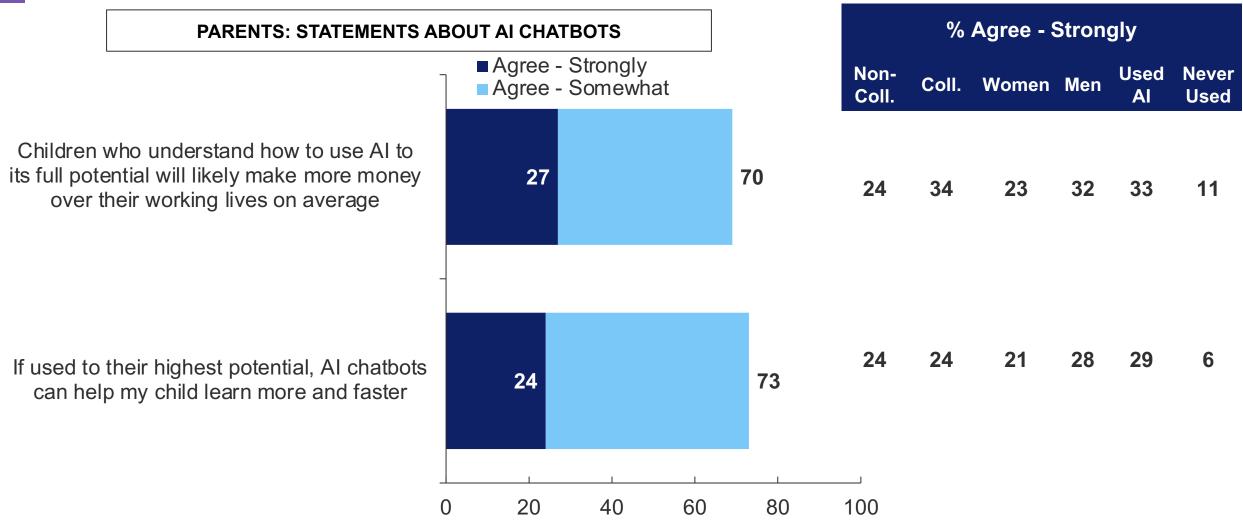
Which of the following are ways you have used AI chatbots in relation to your child's education? [ASKED IF 'YES'] [PARENTS ONLY] [MULTIPLE RESPONSES ACCEPTED]



Montgomery, AL • Washington, DC • Chicago • Boston • New York 38

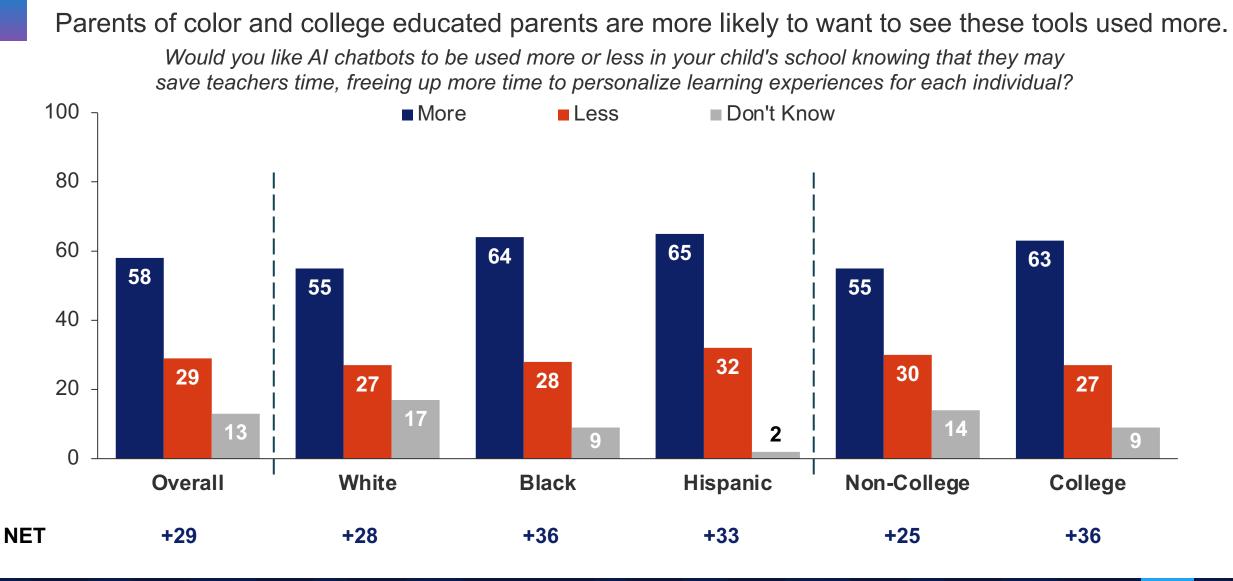
Parents think that AI chatbots will be helpful for their child's future and learning.

Dads are more strongly supportive of the potential of AI than moms.





A majority of parents across groups would like to see Al chatbots used more in the child's education.



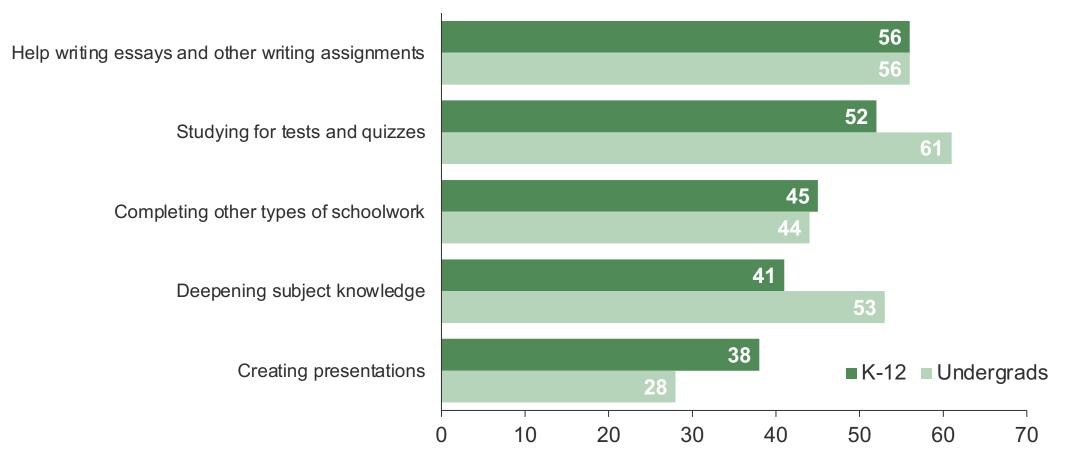


A DEEPER LOOK: STUDENTS



K-12 students are using AI chatbots the most for help with assignment and undergrads are using it the most for studying for tests and quizzes.

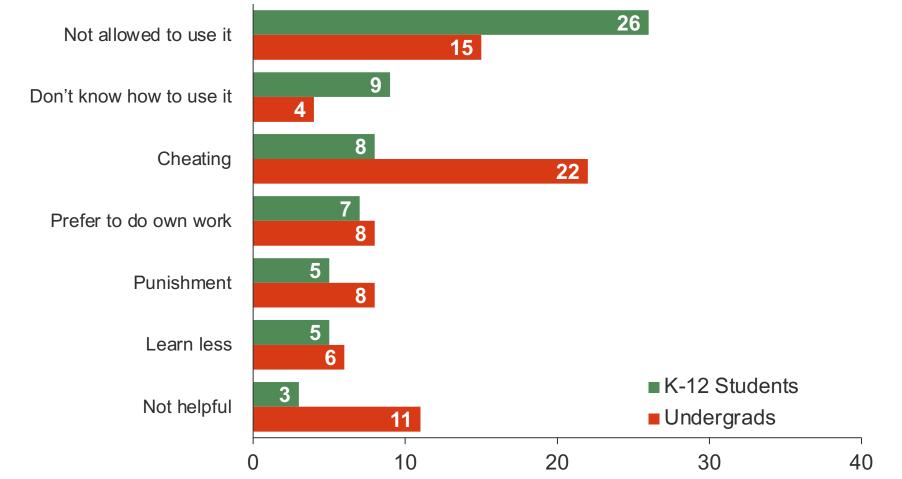
Students: Which of the following are ways you have used AI chatbots for school? [NOT ASKED IF 'NEVER' USE AI CHATBOTS] [MULTIPLE RESPONSES ACCEPTED]





K-12 students are less likely to use Al because they are not allowed to or its not helpful, while undergrads more say it feels like cheating.

Students: What, if anything, prevents you from using AI more often in your education? [K-12/COLLEGE STUDENTS] [OPEN-ENDED] [MULTIPLE RESPONSES ACCEPTED]





K-12 Students are particularly excited about Al's potential to help them with concepts they struggle with.

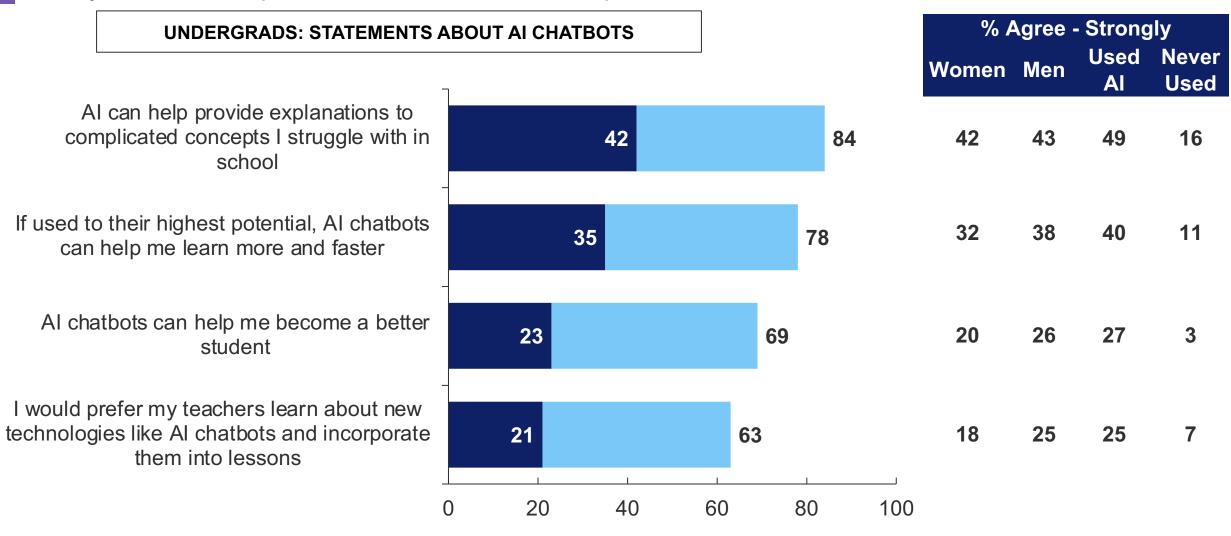
Female students and those who have not used AI are much more skeptical of AI than their counterparts.

	K-12 STUDENTS: STATEMENTS	MENTS ABOUT AI CHATBOTS						% Agree - Strongly			
		7	Agree - S	U U				Women	Men	Used Al	Never Used
AI can help provide explanations to complicated concepts I struggle with in school			35			80		30	41	43	12
	o their highest potential, AI chatbots help me learn more and faster	;	30			75		26	35	37	10
	prefer my teachers learn about new gies like AI chatbots and incorporate them into lessons	- ; _	29			72		26	33	36	9
AI cha	atbots can help me become a better studen		26			67		24	29	34	7
		0	20	40	60	80	100				



College students, similar to K-12 Students, heavily agree that Al can help them with concepts they struggle with.

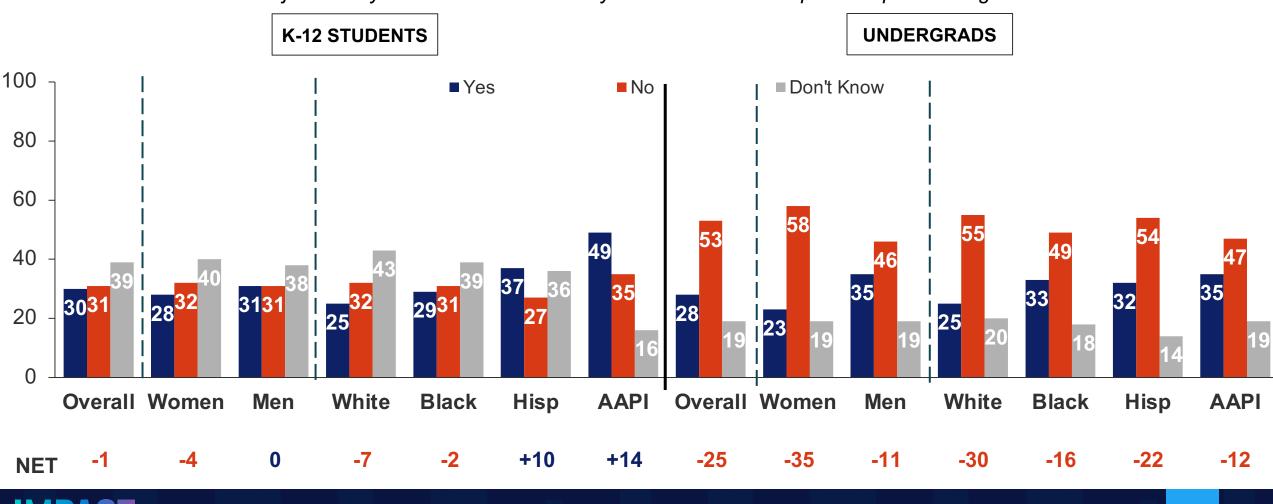
They also see the potential of AI chatbots to help them learn more, faster.





Most K-12 students are not sure if they are interested in a future career that requires deep knowledge of AI while undergrads are not.

Undergrad Men and AAPI students are most interested in AI-based careers.



Do the jobs that you are interested in for your future career require deep knowledge of AI?

Montgomery, AL

Washington, DC

Chicago

Boston

New York

46

APPENDIX: DEMOGRAPHICS





Teacher: Demographics

	% of Sample
White	68
Black	12
Hispanic	13
AAPI	4
Women	72
Men	28
18-34	36
35-49	36
50+	27
Urban	31
Suburban	43
Small Town	11
Rural	14
Northeast	20
Midwest	20
South	40
West	20

	% of Sample
K – 2 nd	27
$3^{rd} - 5^{th}$	32
$6^{th} - 8^{th}$	29
9 th - 12 th	28
Classroom	79
Non-Classroom	31
Traditional Public	81
Charter	7
Private, non-religious	4
Private, religious	5
Home school	3
<10 years teaching	59
10+ years teaching	41
Magnet school	15
Honors program	36
Gifted and talented program	22

IMPAC1

Montgomery, AL • Washington, DC • Chicago • Boston • Washington, DC • Chicago

K-12: Demographics

	% of Sample
White	55
Black	15
Hispanic	20
AAPI	7
Women	53
Men	47
12-13	19
14-15	35
16+	46
Urban	25
Suburban	40
Small Town	13
Rural	18
Northeast	16
Midwest	21
South	40
West	23

	% of Sample
$3^{rd} - 5^{th}$	2
$6^{th} - 8^{th}$	37
9 th – 12 th	62
Traditional Public	80
Charter	5
Private, non-religious	4
Private, religious	3
Home school	5
Magnet school	12
Honors program	41
Gifted and talented program	16



Montgomery, AL • Washington, DC • Chicago • Boston • Wew York

Undergrad: Demographics

	% of Sample
White	56
Black	15
Hispanic	18
AAPI	8
Women	58
Men	42
18-19	15
20-22	40
23-24	21
25+	25
Urban	33
Suburban	43
Small Town	12
Rural	10
Northeast	19
Midwest	21
South	44
West	16

IN

	% of Sample
Associate degree	19
Bachelor's degree	60
Professional certificate or credential	5
Master's degree	10
Doctorate degree	6
Two-year community or junior college	18
Public four year	59
Private - non-liberal arts / non-religious	9
Private - liberal arts college	8
Private -religious	4

Montgomery, AL • Washington, DC • Chicago • Boston • Selew York

Parent: Demographics

	% of Sample
White	60
Black	13
Hispanic	20
AAPI	4
Women	55
Men	45
18-34	31
35-49	53
50+	16
Urban	30
Suburban	44
Small Town	10
Rural	15
Northwest	20
Midwest	20
South	40
West	20

	% of Sample
Non-College	66
College	34
<\$50k	43
\$50k+	56
K – 2 nd	44
$3^{rd} - 5^{th}$	34
$6^{th} - 8^{th}$	30
9 th – 12 th	32
Traditional Public	77
Charter	8
Private, non-religious	7
Private, religious	9
Home school	5
Magnet school	13
Honors program	34
Gifted and talented program	21



Montgomery, AL • Washington, DC • Chicago • Boston • Mew York